

# Thank you for your download!

#### Your download made my day!

I hope you Love this resource! I strive to create superb-quality, print-and-go resources to help busy educators save time and deliver engaging curriculum! If this resource meets your needs, please consider leaving feedback in <u>My TpT shop</u>.

If this product does not meet your needs, please leave a note in <a href="My Q A Lab">My Q A Lab</a> and let me make it right for you!

#### Looking for something specific?

Need a specific resource or novel packet? Leave me a note in My Q A Tab and I'll do my best to accommodate your request in a timely fashion!

#### Jollow for Ireebies!

Follow My TpT
store to receive
fun notes about
product Launches
and free
resources!



#### Let's Connect!

Click the icons below to follow me and get Loads of ideas, strategies, and resources!















#### Interested in selling on TpT?

<u>Click here</u> to start your own TpT store, then click here to visit my collaborative store, <u>Selling Strategies</u>, where you will find half a dozen free tutorials to help you get started!



# 30 Days of Kindness Challenge

**About** Build a strong and caring community environment and help your students make a positive difference in their world by encouraging them to be intentionally and actively kind both inside and outside the classroom with this 30 Days of Kindness Challenge!

#### Ideas

- Print the cardstock and laminate so students and their families can use it over and over again.
- Take a few minutes each day to tell students about your experience completing the previous day's challenge. Allow time for students to share their own experiences, as well.
- Discuss with students the importance of choosing to be kind. Have them brainstorm why kindness is important for both the recipient and the giver.
- Have students reflect on their acts of kindness by writing about how it makes others feel and how it makes them feel. (Reflection sheets provided)
- Have students analyze quotes on kindness. (Analysis sheets provided)
- Facilitate a class discussion on the difference between random acts of kindness and intentional acts of kindness and the benefits of both.

Extension At the end of the challenge, give each student a blank template and have them work in groups, pairs, or alone to come up with their own intentional acts of kindness, giving them the opportunity to take ownership of actively looking for ways to be kind and to carry on

#### Click on These Other Resources You May also Like!

#### Reward Coupons for Positive Classroom Management

Each reward coupon includes a note of appreciation recognizing diligent work and positive choices, so these tangible rewards can be integrated beautifully with growth mindset!




#### Growth Mindset Classroom Posters

50 "Change Your Words, Change Your Mindset" posters sets your classroom up for successful recognition of growth mindset all year!

#### Growth Mindset Notes of Encouragement

Ready to print, cut, and go, these 72 notes of encouragement were designed for Middle School and High School students! BONUS: They coordinate with Growth Mindset Posters!





# 30 DAYS OF KINDNESS CHALLENGE

Send a card saying, "You rock! Be brave today!" or "You are awesome!" to: Cards for Hospitalized Kids 7290 W. Pevon Ave. Chicago, IL 60631	Sincerely compliment a peer, not on their clothes or outward appearance, but on a character trait.	Gather books, clothing, or other items that are in like-new condition and donate them to a local shelter.	Write encouraging notes on sticky notes and leave them on others' mirrors: You're amazing! You're awesome!	Read a book to a young child. Then read a few poems or magazine articles to a senior citizen.
Smile and say thank you to everyone who does something kind or courteous for you today.	Clean the kitchen without being asked. Wash dishes, clean the counters and stovetop, and take out the trash.	Send a note, text, or email to someone with whom you've lost touch. Tell them what you miss most about them.	Frustrated? Angry? Assume the other person acted with good intent and didn't hurt your feelings on purpose. Let them off the hook.	Lo Call a grandparent, aunt, uncle, or elderly neighbor and ask, "How are you today?" When you hang up, say, "Have a really good day!"
Smile and say good morning (or hello) to every teacher today. As you leave their room, tell them to have a great day.	12 Pick up any litter you see today and throw it away.	13 Offer to walk a neighbor's dog.	Hang out with a parent, grandparent, aunt, or uncle. Put your phone away, ask questions, and really listen to the answers.	Write a few random notes or short poems wishing a total stranger a good day and hide the notes in library books.
16  Let someone go ahead of you in line for no reason.	Put your neighbor's trash bins away for them after trash pick-up.	18 Send a text, email, or Facebook message to someone who inspires you that reads: YOU are awesome! Have an amazing day!	Leave a thank you note in your mail box for your mail carrier that says:  We really appreciate you!	When you hear others gossiping about someone, find 20 seconds of courage to stand up for the person and say something kind about them.
21.  If someone you know is hurting or discouraged, ask, "What can I do to help?"	Bake some cookies or brownies and deliver them to a neighbor or to your local fire or police department.	23 Gather the ingredients for your favorite meal and deliver them to a food bank or a family in need.	Talk to someone at school you've never before conversed with. Ask them how their day is going.	25 Write your principal a quick note telling her or him why you especially appreciate one (or more!) of your teachers.
26 Po a couple loads of laundry without being asked. Fold the clothes (or towels) and put them away	Make homemade playdough for a preschool class and deliver it.	28 Send a text, email, or Facebook message to your parent(s) or guardian(s). Tell them why you are grateful for them.	Hold the door open for people behind you. Smile at them as they pass by.	3⊙ Pid someone brighten your week with a kind action or kind words? Tell them! Thank them!

grateful for them.



Send a card saying, "You rock! Be brave today!" or "You are awesome!" to: Cards for Hospitalized Kids 7290 W. Pevon Ave. Chicago, IL 60631	Sincerely compliment a peer, not on their clothes or outward appearance, but on a character trait.	Gather books, clothing, or other items that are in like-new condition and donate them to a local shelter.	Write encouraging notes on sticky notes and leave them on others' mirrors: You're amazing! You're awesome!	5 Read a book to a young child. Then read a few poems or magazine articles to a senior citizen.
Smile and say thank you to everyone who does something kind or courteous for you today.	Clean the kitchen without being asked. Wash dishes, clean the counters and stovetop, and take out the trash.	Send a note, text, or email to someone with whom you've lost touch. Tell them what you miss most about them.	Frustrated? Angry? Assume the other person acted with good intent and didn't hurt your feelings on purpose. Let them off the hook.	Lo Call a grandparent, aunt, uncle, or elderly neighbor and ask, "How are you today?" When you hang up, say, "Have a really good day!"
Smile and say good morning (or hello) to every teacher today. As you leave their room, tell them to have a great day.	12 Pick up any litter you see today and throw it away.	13 Offer to walk a neighbor's dog.	Hang out with a parent, grandparent, aunt, or uncle. Put your phone away, ask questions, and really listen to the answers.	Write a few random notes or short poems wishing a total stranger a good day and hide the notes in library books.
16  Let someone go ahead of you in line for no reason.	13 Put your neighbor's trash bins away for them after trash pick-up.	18 Send a text, email, or Facebook message to someone who inspires you that reads: YOU are awesome! Have an amazing day!	Leave a thank you note in your mail box for your mail carrier that says:  We really appreciate you!	20 When you hear others gossiping about someone, find 20 seconds of courage to stand up for the person and say something kind about them.
<b>21</b> If someone you know is hurting or discouraged, ask, "What can I do to help?"	Bake some cookies or brownies and deliver them to a neighbor or to your local fire or police department.	23 Gather the ingredients for your favorite meal and deliver them to a food bank or a family in need.	Talk to someone at school you've never before conversed with. Ask them how their day is going.	25 Write your principal a quick note telling her or him why you especially appreciate one (or more!) of your teachers.
26 Po a couple loads of laundry without being asked. Fold the clothes (or towels) and put them away	23 Make homemade playdough for a preschool class and deliver it.	28 Send a text, email, or Facebook message to your parent(s) or guardian(s). Tell them why you are grateful for them.	担保 Hold the door open for people behind you. Smile at them as they pass by.	30  Pid someone brighten your week with a kind action or kind words? Tell them! Thank them!

grateful for them.

# Every act of kindness grows the spirit and strengthens the soul.

Directions: Reflect on the first 10 days of the 30-Days of Kindness Challenge: What kind things did you do for others?

How do you think these intentional acts of kindness made others feel?

How did these intentional acts of kindness make you feel?



# A little spark of kindness can put a colossal burst of sunshine into someone's day!

Directions: Reflect on the first 20 days of the 30-Days of Kindness Challenge:

What kind things did you do for others?

How do you think these intentional acts of kindness made others feel?

How did these intentional acts of kindness make you feel?



For classroom use only. Please purchase one license per teacher using this resource.

### Throw kindness around like confetti!

Directions: Reflect on the 30-Days of Kindness Challenge:

How do you think your intentional acts of kindness made others feel about themselves?

How did these intentional acts of kindness make you feel about yourself? How did they make you feel about others?

Create your own 30 Days of Kindness Challenge by filling in the 30-day template with intentional acts of kindness you would like to complete for the next 30 days. Challenge a friend or family member to complete your template with you!

30 DAYS OF KINDNESS CHALLENGE						
1	2		4	5	0	
6		8	Q³	<b>1</b> ©		
11	12	13	14	<b>1</b> 5		
16	17	<b>1</b> 8	1.9	20		
21	22	23	24	25		
26	27	28	24	30		

# Every act of kindness grows the spirit and strengthens the soul.

What literary devices are used in this quote and how do they make the quote stronger or more effective?

Illustrate this quote in a drawing:



What does this quote mean to you?

# A little spark of kindness can put a colossal burst of sunshine into someone's day!

What literary devices are used in this quote and how do they make the quote stronger or more effective?

Illustrate this quote in a drawing:



What does this quote mean to you?



## Throw kindness around like confetti!

What literary devices are used in this quote and how do they make the quote stronger or more effective?


Illustrate this quote in a drawing:





What does this quote mean to you?




#### Literature











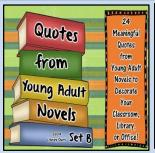


# Reading















## Writing
















## Poetry
















# Classroom Management











## Thank you for downloading this resource!

Please note, this resource is for personal classroom use by a single teacher. If you would like to share this resource with friends or colleagues, or copy this for use by friends or colleagues, please return to your "My Purchases" page and download unlimited additional licenses at 50% off the original price. Purchase Orders are welcomed and are often helpful in purchasing multiple licenses.

© Copyright <u>Literary Sherri</u>. All rights reserved. Permission is granted to copy pages specifically designed for student or teacher use by the original purchaser or Licensee only. The reproduction of any other part of this product is strictly prohibited. Copying any part of this product and placing it on the Internet in any form (even a personal/classroom website) is strictly forbidden. Doing so is a violation of the Digital Millennium Copyright Act (DMCA).

### You may:

- · Use this item for your own personal use.
- Use this item for your own classroom and/or students.
- · Copy this item for use in your classroom by your students.
- Purchase unlimited additional Licenses for others at 50% off the original price.
- Review this item for the purpose of recommending it to others, provided you include a Link for it to be purchased directly from <u>Literary Sherri</u>.

### You may not

- · Give this item to others without purchasing additional Licenses.
- · Copy this item for use by others.
- Post this item on a website, including a personal website, classroom website, or district website, which the general public can access.
- Copy or modify any part of this document to offer others for free or for sale.

#### Credits:











